Canon 3D-Papercraft Toy Series Backgammon (section 1)

Canon 3D-Papercraft Mini-book Toy series Backgammon Backgammon is a game where two players roll dice to move their checkers around a board, moving across a series of points. The first player to move all their checkers off the board wins the game. Backgammon is said to have originated with a game called Senat in ancient Egypt. It traveled by way of ancient Greece to Europe, where its rules

This game board is designed to fold up.
To carry the board, fold it in half, and store the dice and checkers inside.
Slip the folded board inside a VHS videocassette case for convenient storage.

* Cut out the card above and save it. You can collect the cards from each of the Papercraft projects to make your own mini-book!

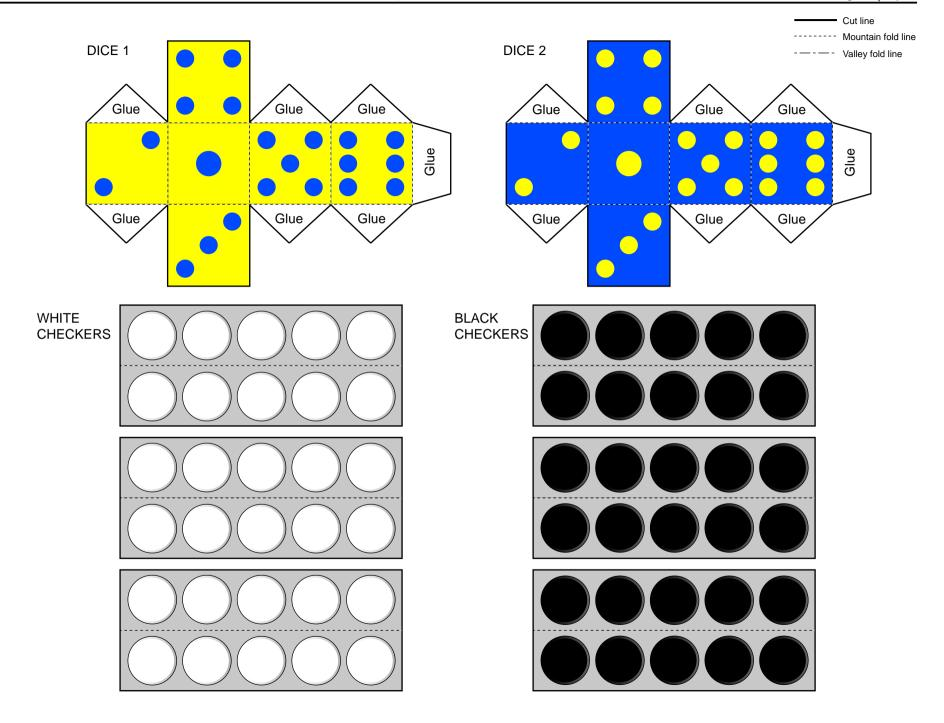
were established in their modern form. Today, backgammon is one of the most popular board game in the world.

★Directions

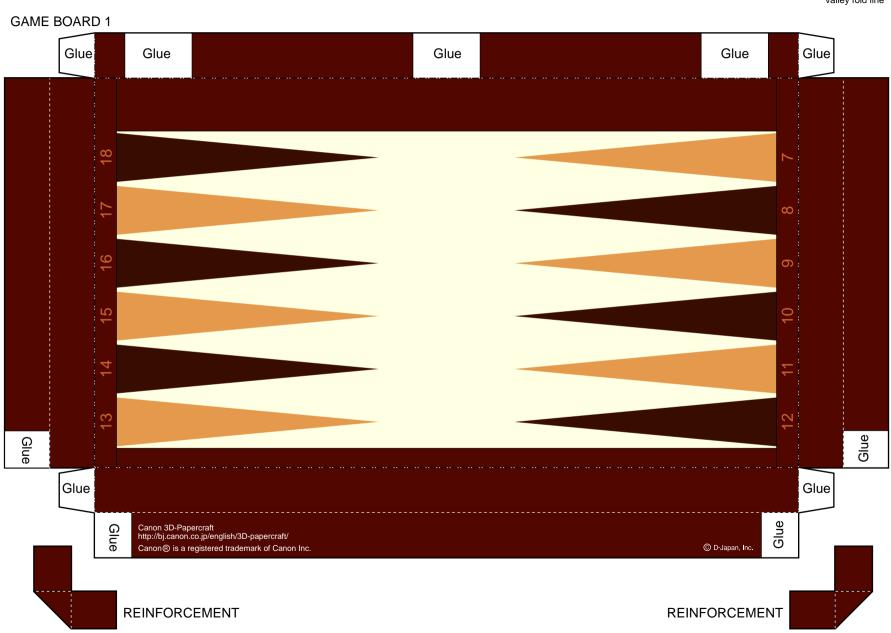
Print out these pages. Cut out all the parts, and fold along the mountain and valley fold lines.

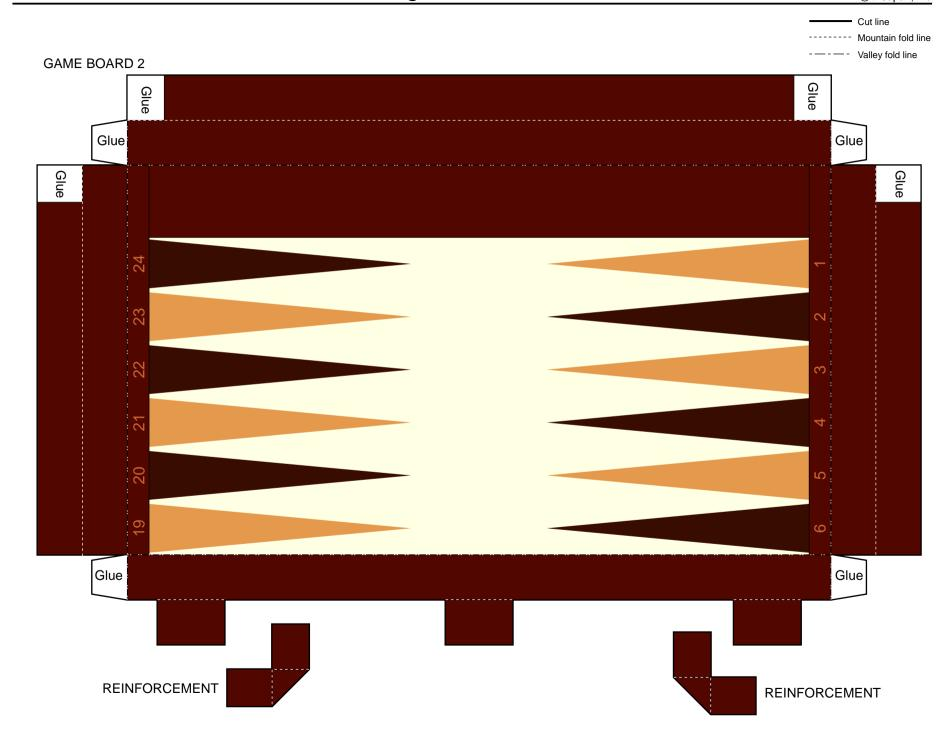
Glue

2. Assemble the GAME BOARD Glue together. 1. Build GAME BOARD A and B ● GAME BOARD B GAME BOARD 2 REINFORCEMENT GAME BOARD A **REINFORCEMENT GAME BOARD 1 GAME BOARD B** Glue the tabs of GAME BOARD B to the inside walls of GAME BOARD A. Glue the four corners together. **GAME BOARD 2 GAME BOARD A** REINFORCEMENT **GAME BOARD 1** REINFORCEMENT Glue together. 3. Build the CHECKERS 4. Build the DICE (15 white, 15 black) *Build both DICE in the same manner. *Build the black CHECKERS DICE 1 in the same manner. Fold in half and **GAME BOARD 3 GAME BOARD 4** glue together. Glue together Glue together. to form Glue together. a cube. Glue together WHITE **CHECKERS** Glue together Glue together. Cut away the grey area after gluing together. Glue together.









Cut line

----- Mountain fold line
---- Valley fold line

GAME BOARD 3



Cut line
----- Mountain fold line
----- Valley fold line

GAME BOARD 4

